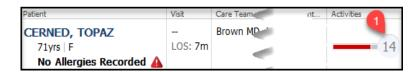


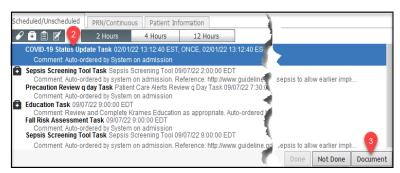
Cerner PowerChart Education

## **Updating COVID-19 Status**

A COVID-19 Status Update Task is tasked upon admission AND when a new COVID-19 test is resulted.

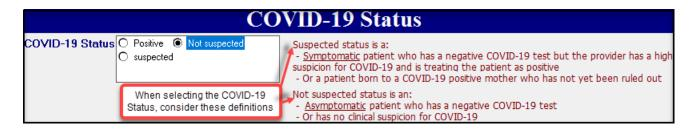
- From the Activities Column on CareCompass, click on the circle with number of tasks.
- 2. Choose the COVID-19 Status Update Task.
- 3. Select Document.





## COVID-19 Status Update PowerForm

Update the COVID-19 Status to reflect the corresponding result while completing the PowerForm.



## Viewing COVID-19 Status

The status displays in Results Review under the Patient Assessment tab.

Patient Care/Assessment Flowsheet	9/6/2022 7:00 AM EDT
Infectious Disease Screening	
COVID-19 Status	Not suspected